


STAND, ONLY 16.95 WARDS MONTGOMERY WARD

ONLY SAWSMITH OFFERS THESE 5 EXCLUSIVE FEATURES




OUT-FRONT CONTROLS
One hand loosens, locates, locks — simplicity
and convenience never
before possible!



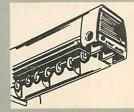
VARI-SPEED DRIVE
Dial the correct motor
speed, from 1700 to
6300 RPM. There are
7 speeds to choose from!



1-PC. SLIDING TABLE Slides fence into position. No more fumbling—locks positively . . . instantly. Adjusts for any cut!

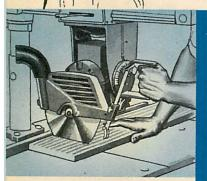


SWITCH-OVER BLADE Reversible arbor switches from one spindle to other in seconds. Puts all cuts fully on table!




HIDDEN COIL CORD
Automatically retracting
and expanding power
cord <u>can't</u> get in your
way.Yougetbuilt-insafety!


SAWSMITH makes power tool operations easy for everyone




SAWING . . . from simple cuts to the most intricate of cuts, Sawsmith gives you power sawing never before possible. Capacity even greater than 10" saws!



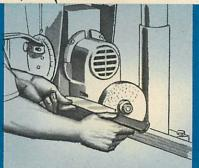
ROUTING . . . variable drive gives the right speed for clean-cut routing, Irregular shapes can be cut with ease. Sawsmith delivers the required precision you insist on!



JOINTING . . . by using a jointer head (has 21/2" capacity), the Sawsmith quickly and easily produces an exacting, perfectly smooth surface for jointing!




DRILLING . . . performing an extensive range of boring, horizontal and vertical drilling operations - Sawsmith delivers both convenience and accuracy!



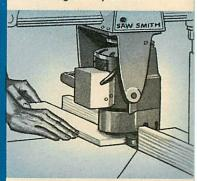
GRINDING . . . with variable speeds and twin spindles, Sawsmith makes grinding and related operations easy and simple. Mount any combination of grinding wheels!



SHAPING . . . the movable table and Vari-Speed drive allow Sawsmith to handle rectangular, circular and irregular forms with an added easiness of operation!



SANDING . . . using disc or drum sanders, the spindle and table can be adjusted, the spindle speed varied. Sawsmith gives fast, efficient sanding of any surface!

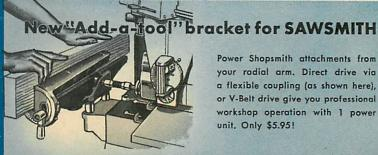


MOLDING . . . the molding head gives the Sawsmith unlimited versatility for shaping. Tilting of the spindle affords additional shapes from any set of cutter knives!

SAWSMITH ACCESSORIES

11/4-INCH SAW ARBOR	2.75
9-INCH SANDING DISC	2.95
1/2-INCH UNIVERSAL ARBOR	2.75
1/2-INCH JACOBS CHUCK, with key	9.95
9-INCH SANDPAPER, ASST., Pkg. of 3	1.95

SEE THE MANY OTHER ACCESSORIES . . . they're interchangeable with Shopsmith



Power Shopsmith attachments from your radial arm. Direct drive via a flexible coupling (as shown here), or V-Belt drive give you professional workshop operation with 1 power unit. Only \$5.95!